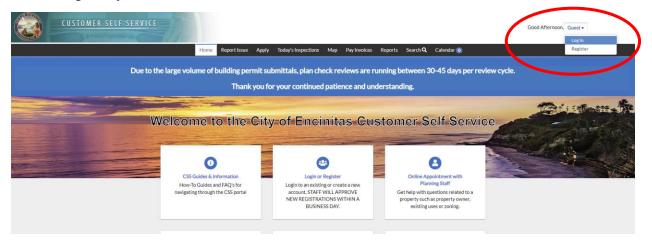
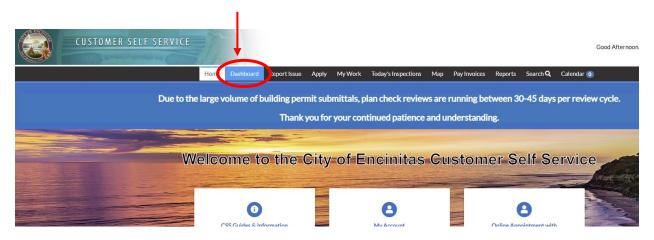


HOW TO PRINT YOUR PERMIT

1. Log in to your CSS account.



2. Click on 'Dashboard' on the menu bar.

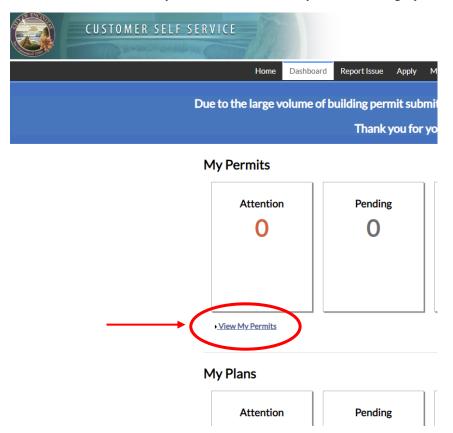




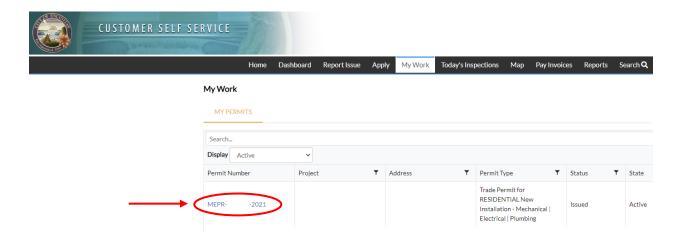
City of Encinitas

Development Services Department 505 S. Vulcan Avenue, Encinitas, California 92024-3633

3. Click on 'View My Permits' under the 'My Permits' category.



4. Click on the permit number.

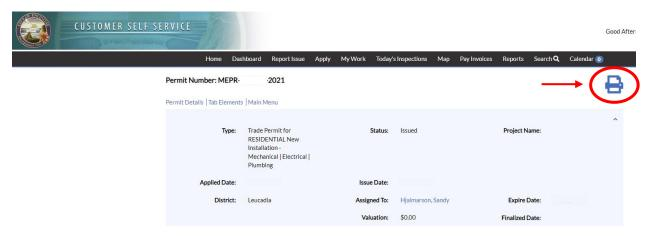




City of Encinitas

Development Services Department 505 S. Vulcan Avenue, Encinitas, California 92024-3633

5. Click on the blue printer icon on the upper right.



6. This will generate your permit in PDF format for you to print.

